

MARITIME INDUSTRY AUTHORITY WEEKLY SUMMARY SITUATION REPORT - Summary 117 Passenger and Cargo Shipping Operations on Jun 10 - 16, 2022 in areas under Alert Level 1 & 2 Data generated on Jun 10 - 16, 2022, 3:00 PM

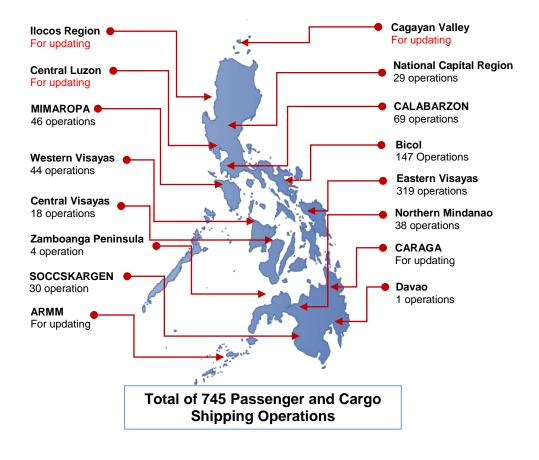
## HIGHLIGHTS

- Ninety-eight percent (98%) of passenger and cargo shipping operations were completed in accordance with the ships' CPC.
- Two percent (2%) of the shipping operations were affected.
- Operations of passenger ships were more affected compared to cargo ships. 100% of the cargo shipping operations were completed under normal conditions compared to passenger ships at 96%.
- Daily average passenger and cargo ship operations are 183 completed under normal conditions, 0 cancelled trips, 4 delayed and 0 not completed voyage.
- With cargo shipping still operational, transport of goods is assured.

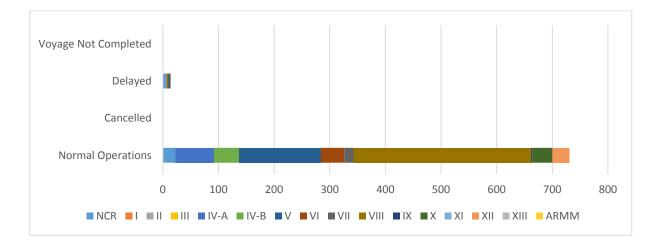


- 745 Shipping Operations Recorded
  - 333 Passenger Ships Operated
    - 412 Cargo Ships Operated
  - 731 Ships Operated Normally
    - 0 Operations Cancelled
    - 14 Operations Delayed
    - 0 Operation Uncompleted

## PASSENGER AND CARGO SHIPPING OPERATIONS IN THE PHILIPPINES IN AREAS UNDER ALERT LEVEL 1 & 2



## I. STATUS OF SHIPPING OPERATIONS NATIONWIDE



On Jun 10 - 16, 2022, there were 745 passenger and cargo shipping operations conducted wherein 731 or 98% were completed in accordance with their Certificate of Public Convenience (CPC).

Out of the 731 operations completed under normal conditions, the reported movements were mostly in the Eastern Visayas Region at 44% and Bicol Region at 20%.

Twelve (12) passenger ships or 4% encountered delays.

No shipping operations were not completed at the time of reporting, as the respective ships were still underway.

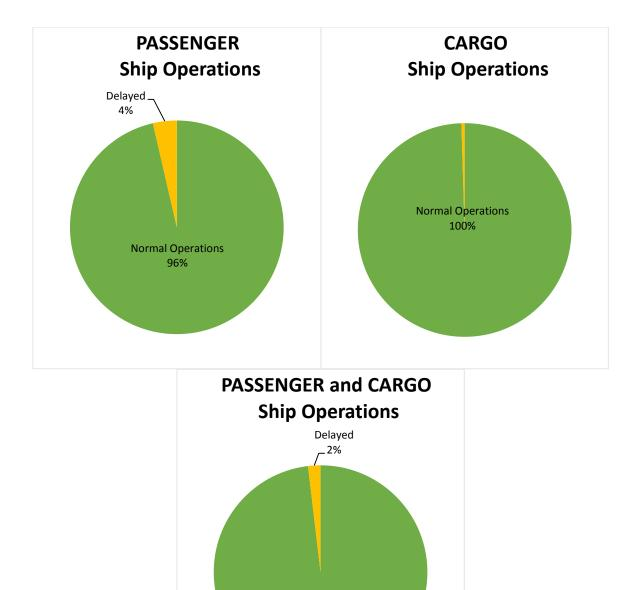
Region	Normal Operations		Cancelled		Delayed		Not Completed	
	Passenger	Cargo	Passenger	Cargo	Passenger	Cargo	Passenger	Cargo
NCR	9	14	-	-	6	-	-	-
I	-	-	-	-	-	-	-	-
II	-	-	-	-	-	-	-	-
111	-	-	-	-	-	-	-	-
IV-A	69	-	-	-	-	-	-	-
IV-B	45	-	-	-	1	-	-	-
v	48	99	-	-	-	-	-	-
VI	15	27	-	-	-	2	-	-
VII	10	7	-	-	1	-	-	-
VIII	125	194	-	-	-	-	-	-
IX	-	2	-	-	2	-	-	-
Х	-	36	-	-	2	-	-	-
XI	-	1	-	-	-	-	-	-
XII	-	30	-	-	-	-	-	-
XIII	-	-	-	-	-	-	-	-
ARMM	-	-	-	-	-	-	-	-
Total	321	410	-	-	12	2	-	-

## II. STATUS OF SHIPPING OPERATIONS BY CLASSIFICATION

Amid the measures in place due to MGCQ, and GCQ, 410 out of 412 (100%) cargo ships still operated normally – are 17 bulk carrier, 41 container ships, 16 general cargo ships, 72 LCT ships, 254 Roro cargo ships.

Three-hundred twenty one (321) passenger ships completed their voyage – 179 conventional passenger ships, 84 RoPax ships and 58 fast craft ferry completed their operations but mostly only carried cargoes during their voyage.

Meanwhile out of the 333 passenger ships, 4% were affected by the measures adopted in view of COVID-19. These measures caused either the cancellation, delay, or uncompleted operations of 12 passenger ships.



Normal Operations 98%

